## **TESTERS**

**Hydraulic** 50, 75 & 200 GPM







## 50-, 75- AND 200-GPM IN-LINE HYDRAULIC TESTERS

- Accurately measure oil flow, pressure and temperature on in-plant equipment, forklifts, machine tools and more.
- Temperature and flow readings are in Metric and English, accurate to within ±2% of full scale.
- Dual pressure gauges for high and low pressure readings; low pressure gauge is automatically shut off and protected as pressure rises beyond its maximum reading.
- · Automatic pressure compensating

feature lets you increase flow without affecting pressure setting.

- Reverse flow through tester will not cause damage; replaceable safety disc ruptures if pressure exceeds upper limit.
- Solid state voltage regulator eliminates errors caused by voltage change during testing.

# 50-, 75- AND 200-GPM IN-LINE HYDRAULIC TESTERS

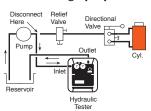
 Troubleshoots systems with capacities to 200 gpm at pressures less than 5,000 psi. Accurately measure oil flow to  $\pm 5\%$ , pressure to within 2% and temperature readings within 1%.

 Pressure gauge is liquid filled to dampen system pulsation.

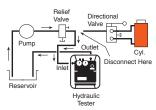
For more precise low pressure readings, an optional dual pressure gauge kit is available (see page 185).

**No. HT50A** – Hydraulic circuit tester with single liquid filled pressure gauge, 0-5,000 psi, 0-354 bar. Includes two adapter unions for <sup>3</sup>/<sub>4</sub>" male NPTF fittings. Wt., 37 lbs.

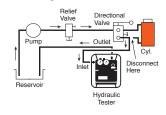
#### Testing a pump



### Testing a relief valve



#### **Testing a directional valve**









Order Number	Max Flow (gpm)	Scale	Flow Ranges gpm	L/min.		. Oper. sure BAR		o. Scale inge °C	Port Sizes	Weight	t kg.	A in. (mm)	B in. (mm)	C in. (mm)
НТ50А	50	-	0-50	0-200	5,000	345	20-240	-6 to 114	Female "O" Ring with Union Adapt.  3/4" Female NPTF	30.3	16.8	12 <sup>1</sup> / <sub>4</sub> (311)	6 <sup>1</sup> / <sub>4</sub> (159)	10 (255)
HT75	75	High Low	15-75 3-15	50-300 10-60	5,000	345	100-250	40-120	3/4" NPT Swivel	18.2	8.6	13³/₄ (349.25)	11 <sup>7</sup> / <sub>8</sub> (301.62)	5 <sup>3</sup> / <sub>4</sub> (146.05)
HT200	200	High Low	25-200 5-40	100-750 20-150	5,000	345	100-250	40-120	1½"* SAE Split Flange	28.2	13.6	15 <sup>7</sup> / <sub>8</sub> (403.47)	13 <sup>1</sup> / <sub>4</sub> (336.55)	6 <sup>3</sup> / <sub>4</sub> (171.45)

For a complete listing of accessories for the HT series of hydraulic system testers, see pages 185-186. \*Not included, must be ordered separately, see page 186.